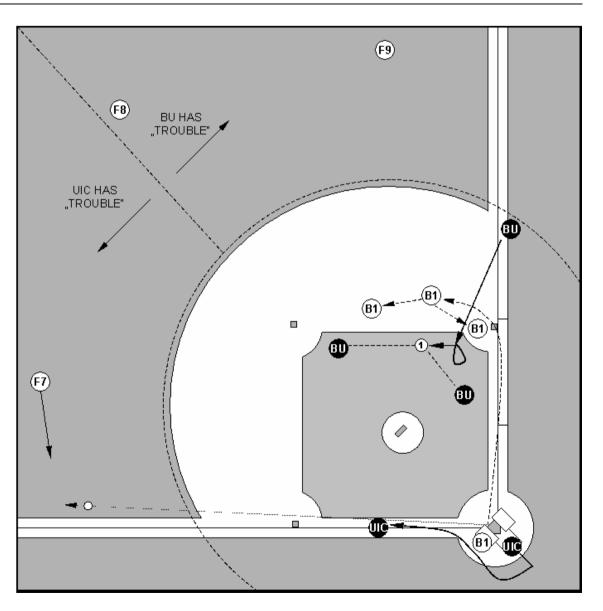


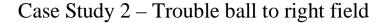


Game Situation: Nobody on base Action on the field: Fly ball near the left-field line

When the ball is hit: As UIC, read the ball hit in your area. React by moving into position to see the play; let your partner know what you're doing; make the call on the batted ball. As BU, read the ball hit to UIC's area. Check to see that he gets the same read; pivot and observe B1; prepare to take B1 all the way to third base.



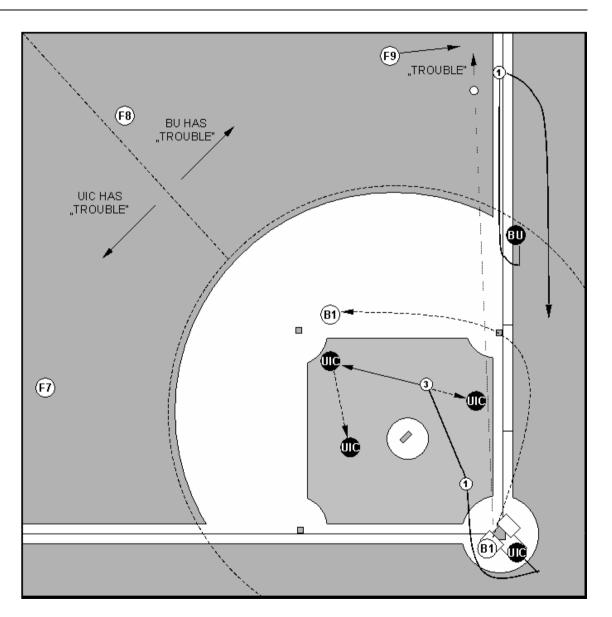
Baseball Umpires' Guidebook Volume II



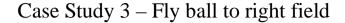


**Game Situation:** Nobody on Base **Action on the field:** Fly ball near the right-field line

When the ball is hit: As UIC, read the ball hit to BU's area. React by moving into the infield grass, favoring the first-base side of the mound; confirm that your partner gets the same read; observe B1 at first and prepare take him all the way to third base (possibly home). As BU, read the ball hit to your area. React by moving to the outfield; let your partner know what you're doing; make the call on the batted ball; if a fair ball is not caught, attempt to return (in foul territory) to cover a play at the plate.



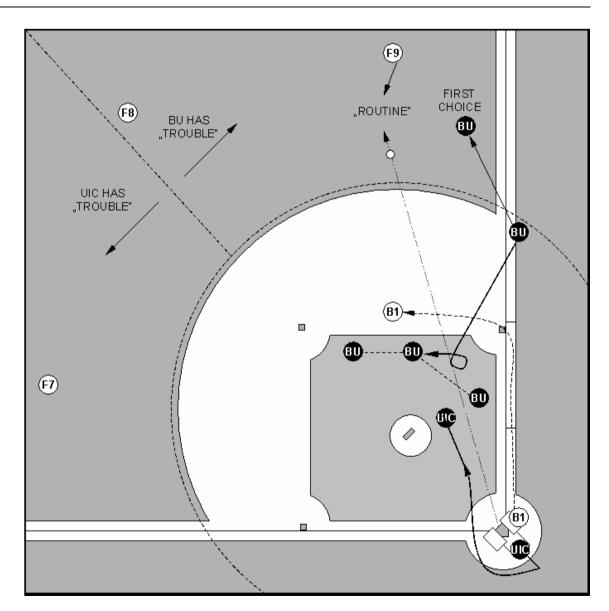
Baseball Umpires' Guidebook Volume II



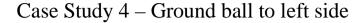


**Game Situation:** Nobody on base **Action on the field:** Routine fly ball to right field

When the ball is hit: As UIC, read the ball hit to BU's area. React by moving into the infield grass, favoring the first-base side of the mound; confirm that your partner gets the same read; observe B1 at first and prepare take him all the way to third base (possibly home). As BU, read the ball hit to your area. React by moving to the outfield; let your partner know what you're doing; make the call on the batted ball; if a fair ball is not caught, attempt to return (in foul territory) to cover a play at the plate.



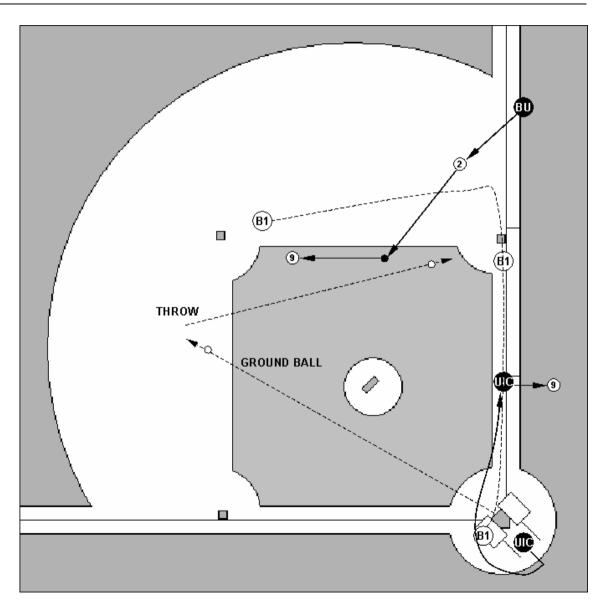
Baseball Umpires' Guidebook Volume II



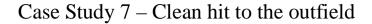


**Game Situation:** Nobody on base **Action on the field:** Ground ball fielded by F1, F5 or F6

When the ball is hit: As UIC, read the ball, clear the catcher; straddle the third-base line if fair / foul is a factor; move up the first-base line (try to reach the 45-foot line); come to a standing set; watch for any unusual play; assist BU *if he asks for help*. As BU, read the ball, move to fair ground, come to a *standing set*; read the throw and adjust if the throw is off line; observe the play; ask UIC for help (if you need it) *before making a call*.



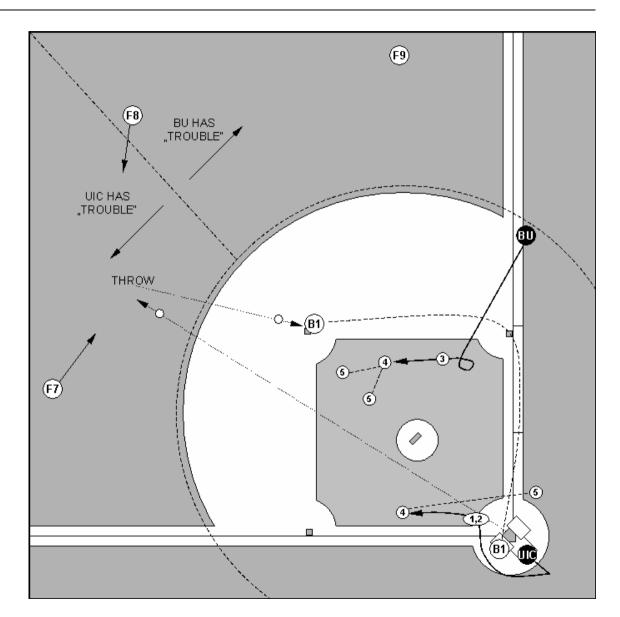
Baseball Umpires' Guidebook Volume II





Game Situation: Nobody on base **Action on the field:** Base hit

When the ball is hit: As UIC, read the ball. React by moving into fair territory in front of home plate; let your partner know what you're doing; observe the play on the batted ball. As BU, read the ball. Check to see that your partner gets the same read; pivot and observe B1; prepare to take B1 all the way to third base.



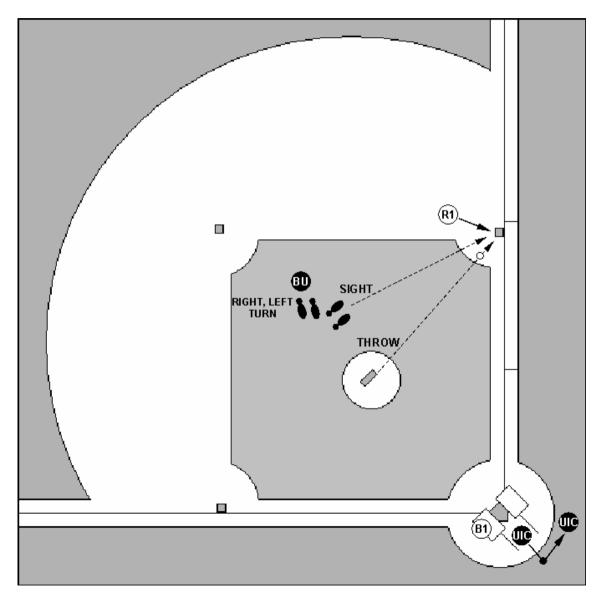
Baseball Umpires' Guidebook Volume II





Game Situation: Runner on first Action on the field: Pitcher or catcher attempts pickoff

When the play begins: As UIC, step back from the catcher and observe the action. As BU, react aggressively as you watch the pitcher or catcher carefully. As the throw begins, move directly toward home plate at least one (ideally two) steps to open your angle, turn to the play, set and make the call.

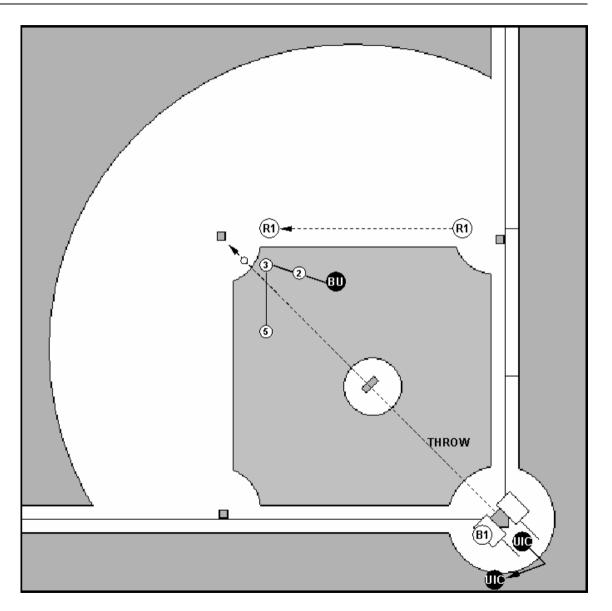


Baseball Umpires' Guidebook Volume II

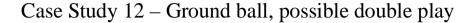


**Game Situation:** Runner on first **Action on the field:** R1 steals

When the play begins: As UIC, remain in your set position to rule on the pitch, then step back from the catcher and observe the action. Be alert for interference by B1. As BU, remain in your set position until the pitch clears the batter, then react aggressively. As the throw begins, "open the gate" and watch the catcher's release over your left shoulder; let the ball turn your head to the play; step toward the cutout, set and make the call.



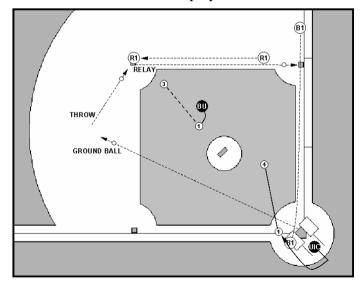
Baseball Umpires' Guidebook Volume II



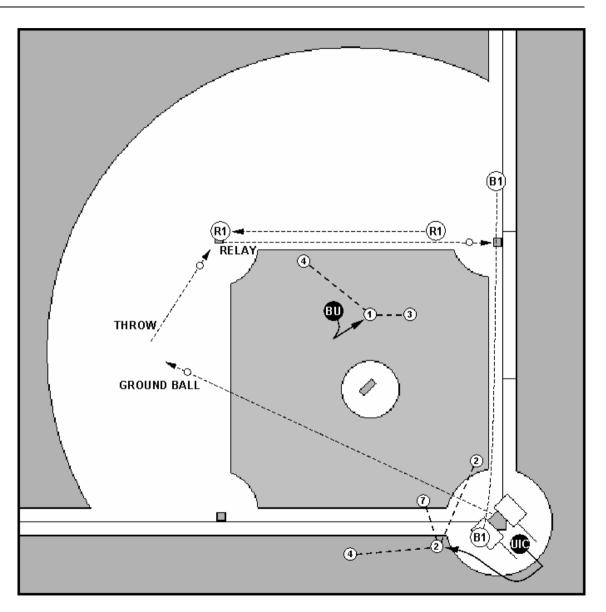


Game Situation: Runner on first Action on the field: Ground ball fielded by F1, F4, F5 or F6

When the ball is hit: As UIC, read the ball, clear the catcher; straddle the third-base line if fair / foul is a factor. Watch any play closely; assist BU if he asks for help. As BU, read the ball and determine whether the defense will attempt a double play. If so, employ the double-play drift. If the defense plays for one out or if the double play breaks down, move toward that cutout and focus on that play.



Variations: If you and your partner are innovators, consider letting BU focus entirely on the front end of the double play he'll have a much better look at the possible interference by R1. Have UIC move toward the first-base side of the mound to rule on the secondary play at first base – he'll have a *very* good look at the play.



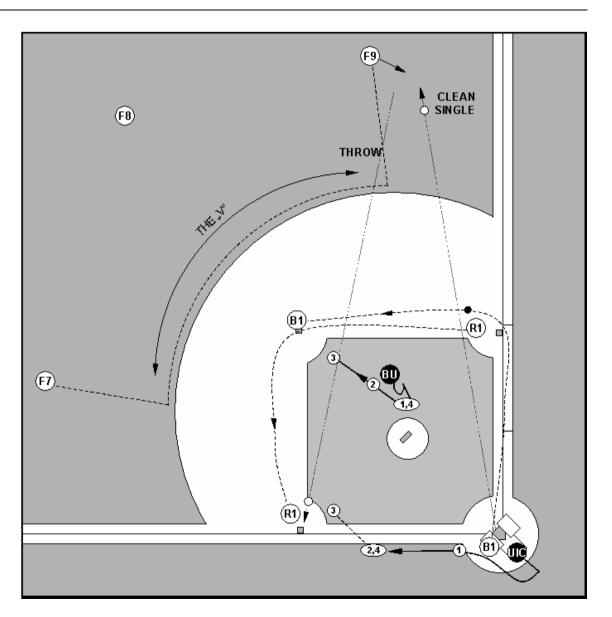
Baseball Umpires' Guidebook Volume II



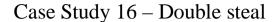


**Game Situation:** Runner on first **Action on the field:** Base hit

When the ball is hit: As UIC, read the ball. React by moving toward third in foul territory; let your partner know what you're doing; observe the play on the batted ball. As BU, read the ball. Check to see that your partner gets the same read; see R1 touch second, B1 first; prepare to cover a play at second or any play on B1 on the bases.



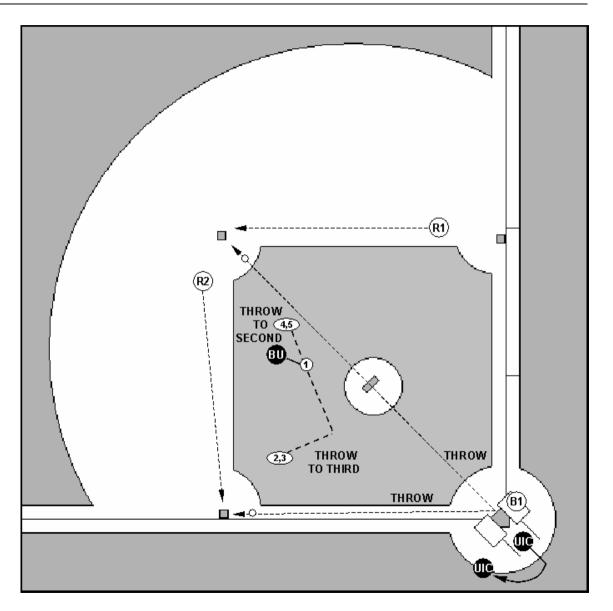
Baseball Umpires' Guidebook Volume II





**Game Situation:** Runners on first and second **Action on the field:** Both runners steal

When the play begins: As UIC, remain in your set position to rule on the pitch, then step back from the catcher and observe the action. Be alert for interference by B1. As BU, glance over your right shoulder at R2 as F1 delivers. Remain in your set position until the pitch clears the batter, then react aggressively. Anticipate a play at third base, but do not commit until you see the catcher's release – the throw could go to second. Move toward the play (stride toward the midpoint of the third-base line for a play at third; move back and "open the gate" for a play at second), watch the catcher's release, let the ball turn you to the play, step toward the play, set and make the call.



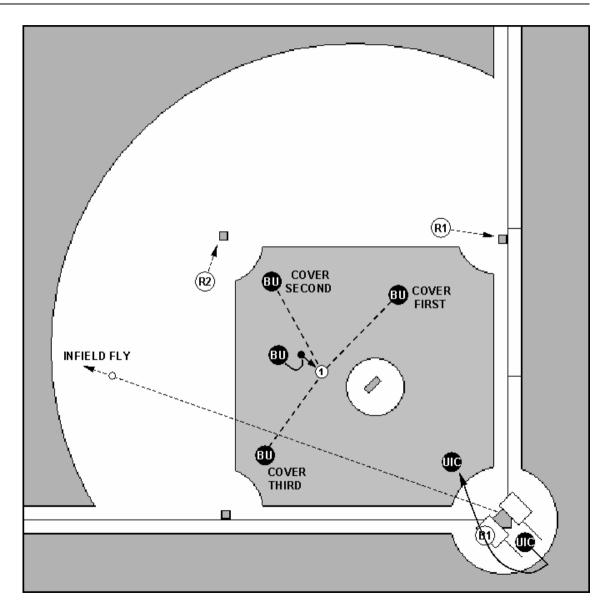
Baseball Umpires' Guidebook Volume II





Game Situation: Runners on first and second, fewer than two outs Action on the field: Fly ball hit in the infield

When the ball is hit: As UIC, read the ball hit in your area. React by staying near home plate; move into position to see the play; let your partner know what you're doing; make the call on the batted ball. As BU, read the ball hit to UIC's area; check to see that he gets the same read. Move to avoid hindering any fielder; observe R2, R1, B1 and the play; cover all plays on the bases.



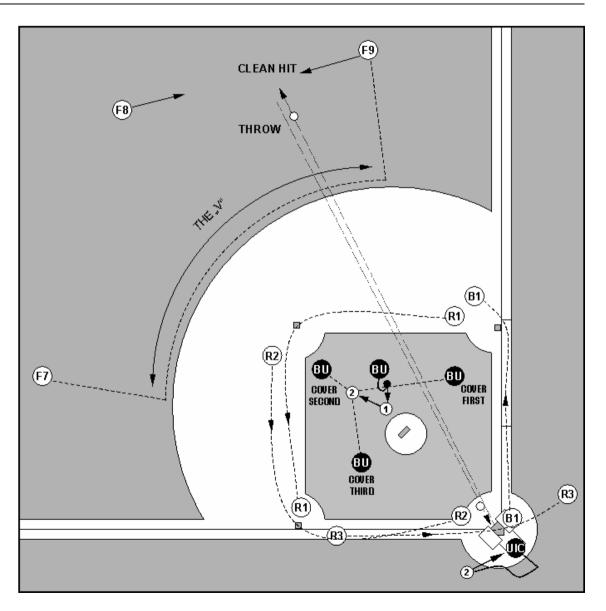
Baseball Umpires' Guidebook Volume II



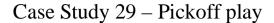


Game Situation: Bases loaded Action on the field: Base hit

When the ball is hit: As UIC, read the ball. Remain near home plate to cover a play there; let your partner know what you're doing; observe the play on the batted ball, R3 touching home and R2 third. As BU, read the ball. Check to see that your partner gets the same read; see R1 touch second, B1 first; prepare to cover any play on the bases.



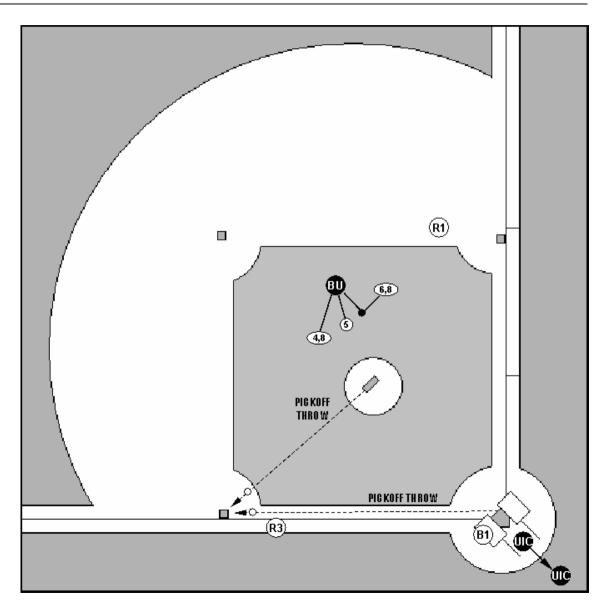
Baseball Umpires' Guidebook Volume II



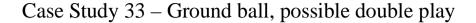


Game Situation: Runners on first and third Action on the field: Pitcher or catcher attempts pickoff

When the play begins: As UIC, step back from the catcher and observe the action. As BU, react cautiously on a move to third, aggressively on a move to first as you watch the pitcher or catcher carefully. As the play begins, move directly toward home plate at least one (ideally two) steps to open your angle; as the throw is made turn to the play, set and make the call.



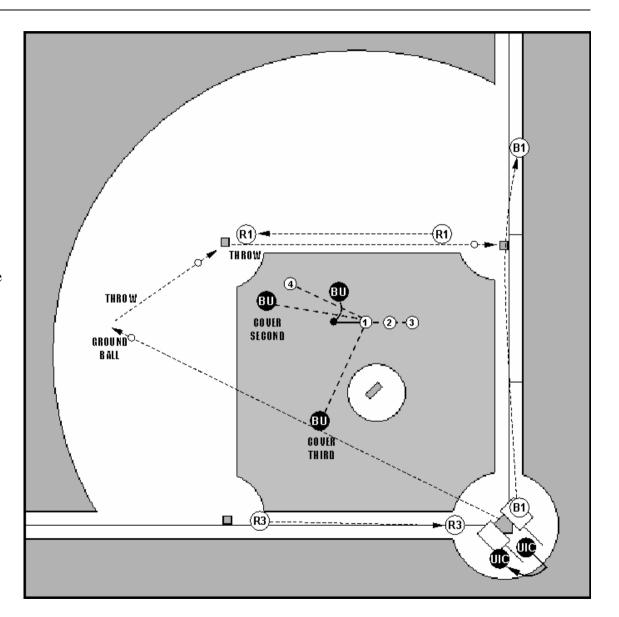
Baseball Umpires' Guidebook Volume II





Game Situation: Runners on first and third Action on the field: Ground ball fielded in the infield

When the ball is hit: As UIC, read the ball, clear the catcher; straddle the foul line extended if fair / foul is a factor. Watch any play closely; assist BU if he asks for help. As BU, read the ball and determine whether the defense will attempt a double play. If so, employ the double-play drift. If the defense plays for one out or if the double play breaks down, move toward that cutout and focus on that play.

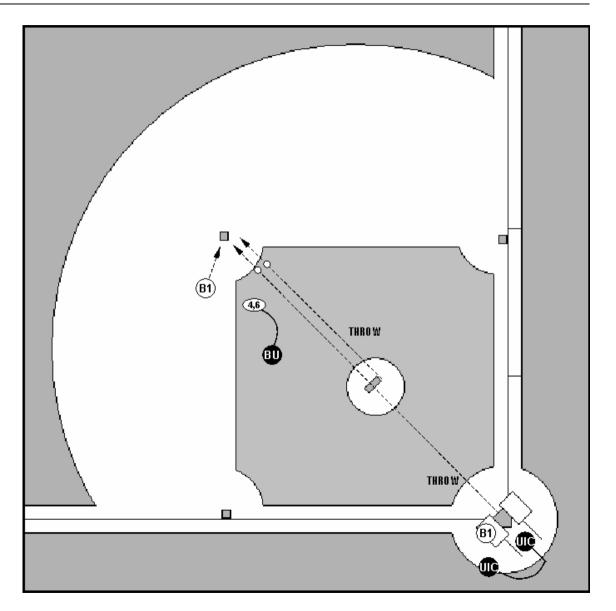


Baseball Umpires' Guidebook Volume II



**Game Situation:** Runner on second **Action on the field:** Pitcher or catcher attempts pickoff

When the play begins: As UIC, step back from the catcher and observe the action. As BU, hold your set position as you watch the pitcher or catcher carefully. As the *throwing motion* begins, move directly toward the cutout at least two steps, turn to the play, set and make the call.

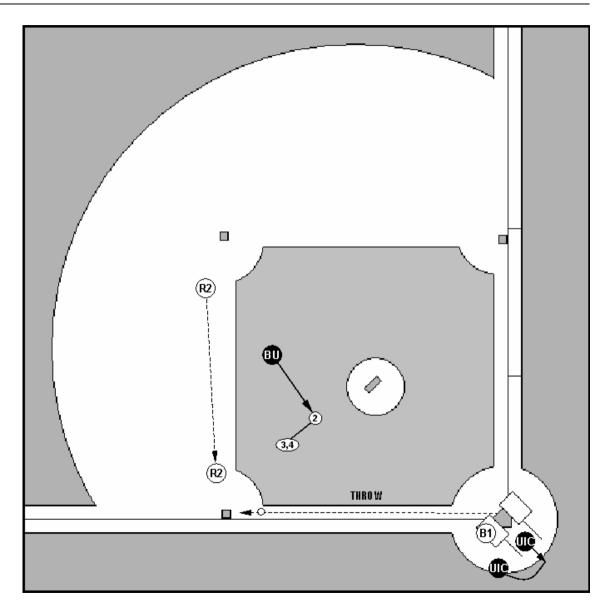


Baseball Umpires' Guidebook Volume II



Game Situation: Runner on second Action on the field: R2 steals

When the play begins: As UIC, remain in your set position to rule on the pitch, then step back from the catcher and observe the action. Be alert for interference by B1. As BU, glance over your right shoulder at R2 as F1 delivers. Remain in your set position until the pitch clears the batter, then react aggressively. Move toward the midpoint of the third-base line, watch the catcher's release, let the ball turn you to the play, step toward the third-base cutout, set and make the call.

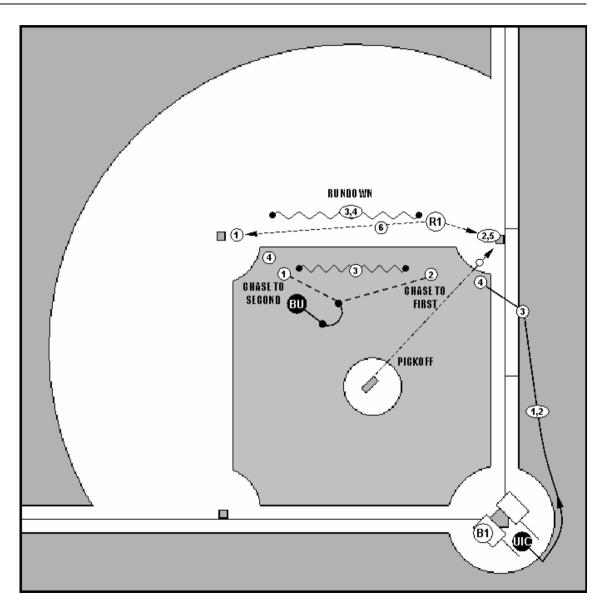


Baseball Umpires' Guidebook Volume II

## Case Study 53 – BU rundown between first and second

**Game Situation:** Single runner near first base **Action on the field:** Rundown begins, BU has initial coverage

When the rundown begins: As UIC, unless you are near third you will provide supporting coverage on the first-base side. Move to the area, wait for the play to move away from you, then step to the cutout and tell BU you are in position. As BU, you'll be at position B (from the pitch) or completing a pivot; you'll have primary coverage. Turn and face the ball, pause and read the situation; flow with the play until UIC arrives.

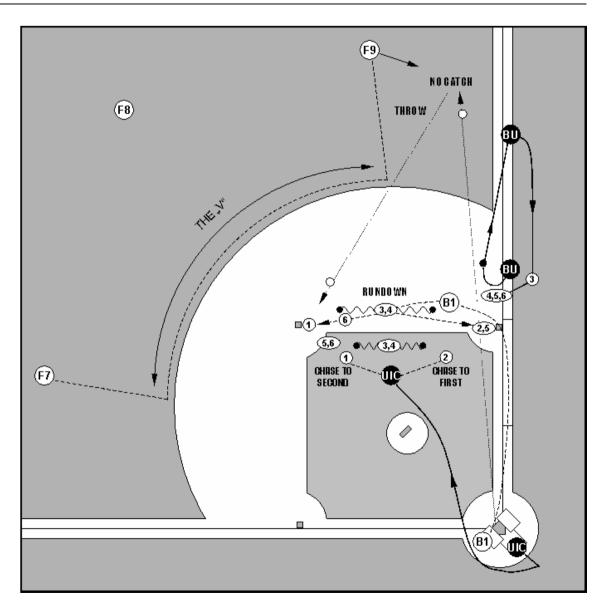


Baseball Umpires' Guidebook Volume II

## Case Study 54 – UIC rundown between first and second

Game Situation: No runners on base
Action on the field: B1 singles to right, rundown develops,
UIC has initial coverage

When rundown begins: As UIC, you will be in the infield grass on or behind the first-base side of the mound; you'll have primary coverage. Turn and face the ball, pause and read the situation; flow with the play until BU arrives. As BU, you'll be on the outfield grass; you will provide supporting coverage on the first-base side. Move to the area, wait for the play to move away from you, then step to the cutout and tell UIC you are in position.

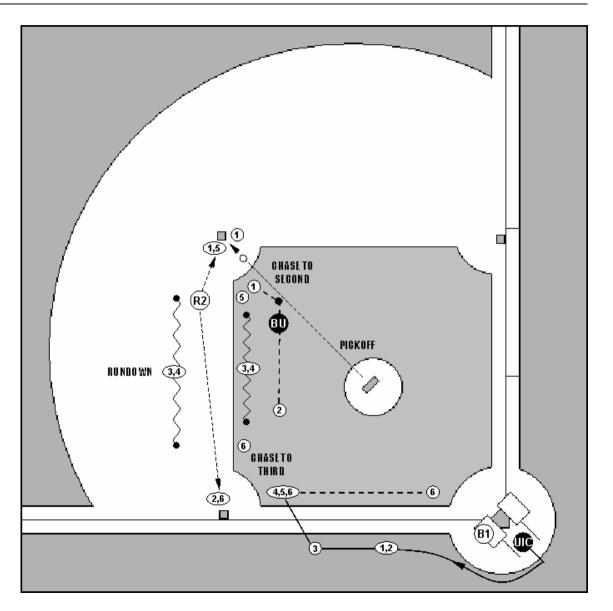


Baseball Umpires' Guidebook Volume II

## Case Study 55 – BU rundown between second and third

**Game Situation:** Single runner (R2) near second base **Action on the field:** Rundown begins, BU has initial coverage

When the rundown begins: As UIC, you will provide supporting coverage on the third-base side. Move to the area, wait for the play to move away from you, then step to the cutout and tell BU you are in position. As BU, you'll be somewhere on the infield grass behind the mound; you'll have primary coverage. Turn and face the ball, pause and read the situation; flow with the play until UIC arrives.

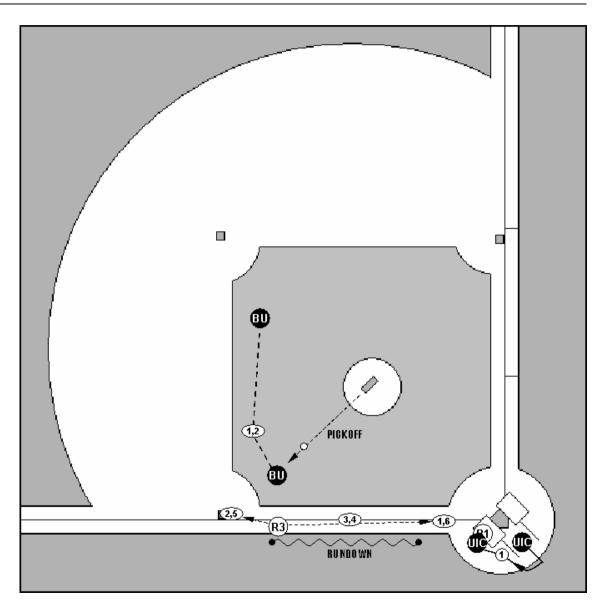


Baseball Umpires' Guidebook Volume II

## Case Study 56 –Rundown between third and home

**Game Situation:** Single runner (R3) near third base **Action on the field:** Rundown

When the rundown begins: Because the rundown is between third and home, the umpires will divide responsibility equally at the midpoint of the baseline. That requires careful communication *before* a call any time the runner is near the middle of the baseline. As UIC, move to foul ground and take responsibility for the home plate side of the play; make all calls when the runner is nearer you than BU. As BU, remain on the infield grass and take responsibility for the third-base side of the play; make all calls when the runner is nearer you than UIC.



Baseball Umpires' Guidebook Volume II